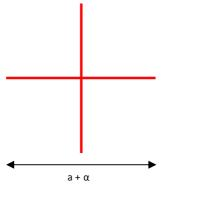
DE-R 205 Diffractive Optical Element



- Element Number: DE-R 205
- Current Product Revision: A
- Description: Cross 5@ 650
- Number of Spots on Line: 217
- Substrate Material: Polycarbonate (PC)
- Size (Ø x Thickness): 8 x 1.2 mm
- Design Wavelengths: 650 nm
- Recommended Wavelength Range: 580-660 nm
- Minimum Recommended Beam Diameter: 2-3 mm

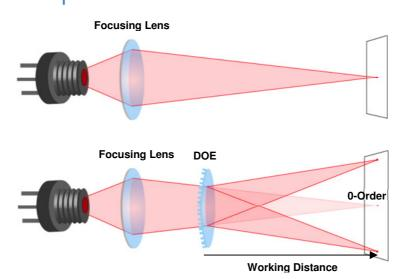
Within the recommended wavelength range, the zeroth order is not brighter than the rest of the cross. Pattern size and pattern angles and the intensity in the undiffracted central spot ('zero order intensity', see reverse page) will vary most with the wavelength.

Diffraction efficiencies given on this datasheet have been measured using elements of product revision A.

Pattern Geometry and Diffraction Angles

Wavelength	Patttern Size @ 100 mm Distance	Pattern Angle
	а	α
450 nm	6 mm	3.5 °
488 nm	6.6 mm	3.8 °
515 nm	6.9 mm	4.0 °
532 nm	7.2 mm	4.1 °
635 nm	8.5 mm	4.9 °
650 nm	8.7 mm	5 °
730 nm	9.8 mm	5.6 °
780 nm	10.5 mm	6 °

Setup



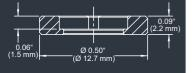
Laser diodes are the most common light source to be used with diffractive optical elements, but other laser light sources may also be used.

The DOEs are best used with collimated or convergent laser sources. The microstructure surface should be oriented towards the laser.

The 0-order spot is equivalent in size and shape to the original beam, but its power is attenuated.

MOUNTED VERSION

For testing or setups under laboratory conditions we offer a version mounted in 12.7 mm stainless steel frame for use with standard laboratory holders.





Ø 0.32" (Ø 8.0 mm)

Thorlabs 8 mm steel lens adapter

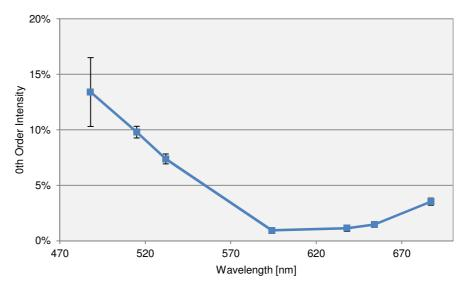
COLLIMATED / CONVERGING LASEF

The laser can be collimated for long range use or converging for a fixed working distance. Please note that the size/thickness of each spot or line depends on the focusing of the laser.

DE-R 205– Rev. 2.6 – Specifications are subject to change without notice.

Diffraction Zero Order Intensity:

Wavelength	0-Order Intensity
488	13.4%
515	9.8%
532	7.4%
594	0.9%
638	1.1%
654	1.5%
687	3.5%



HOLOEYE Photonics AG Volmerstr 1 12489 Berlin, Germany contact@holoeye.com www.holoeye.com

